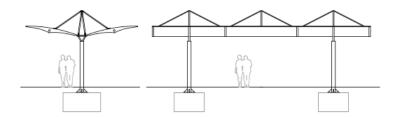
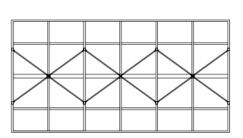
Gullwing Canopy






The Gullwing is a beautifully elegant cantilevered tensile fabric structure that can be specified with one or two wings. The central spine can accommodate a variety of leg positions so that they can be sited to avoid any obstructions in the ground or doorways if it is used for a walkway canopy. The Gullwing is therefore a very versatile structure for walkways and entrances and is available in a number of widths as standard.





See the table below for details. Please also refer to our comprehensive canopy buyer's checklist to help you to specify the canopy that best suits your needs and make a fair comparison between different potential suppliers.



Key Features

Sizes: Width 2m, 4m, 6m. Length as required (custom widths on request)

Can they be linked together: Yes

Canopy Material: PVC polyester (highly coated), A range of 40 colours available, QA ISO 90001

Frame Material: Steel and aluminium (CE mark)

Frame Paint Specification: Powder coated. RAL colours available

Gutter: Yes

Wind Rating: BS 6399 part 1, 2, 3 (50 year storm calculated by UK location)

Snow Loading: BS6399 part 1, 2, 3 (50 year storm calculated by UK location)

Fire Rating: M2 / B1 / BS 7837, B-s2,d0 (class 0 / A2 fabric available on request)

Waterproof: Yes

Expected Design Life: 20+ years

Fabric Warranty: 10 years (subject to colour)

Foundations: Simple structural reinforced concrete

Installation: 100m2 per day average

Accessories Available: Branding, Post protector, Lighting, Heat, Waste bins

Maintenance: Virtually maintenance free. Simple annual clean and maintenance check



