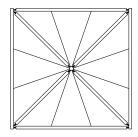
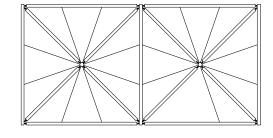
## Inverted Umbrella Canopy

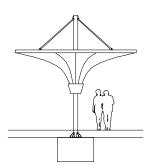


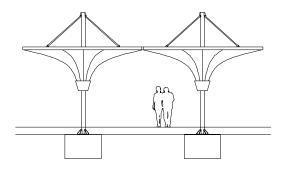


The inverted Umbrella is just that; an inverted (upside down) umbrella. This structure is very popular with our customers who want to create a statement entrance canopy or walkway. As you can see from the image over the page, an eye catching effect can be achieved when these canopies are lit up at night and we will be happy to use our experience to help you create the effect you are looking for.










Please refer to our comprehensive canopy buyer's checklist to help you to specify the canopy that best suits your needs and make a fair comparison between different potential suppliers.



## **Key Features**

Sizes: 4mx4m, 5mx5m, 6mx6m, 9mx9m (bespoke sizes on request)

Can they be linked together: Yes

Canopy Material: PVC polyester (highly coated), A range of 40 colours available, QA ISO 90001

Frame Material: Steel (CE mark)

Frame Paint Specification: Powder coated. RAL colours available

**Gutter:** Yes

Wind Rating: BS 6399 part 1, 2, 3 (50 year storm calculated for site location)

**Snow Loading:** BS6399 part 1, 2, 3 (50 year storm calculated for site location)

Fire Rating: M2 / B1 / BS 7837, B-s2,d0 (class 0 / A2 fabric available on request)

Waterproof: Yes

Expected Design Life: 20+ years

Fabric Warranty: 10 years (subject to colour)

Foundations: Simple structural reinforced concrete

Installation: 100m2 per day average

Accessories Available: Branding, Post protector, Lighting, Heat, Waste bins

Maintenance: Virtually maintenance free. Simple annual clean and maintenance check



